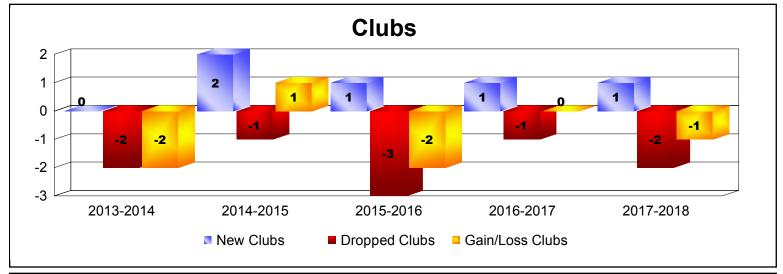
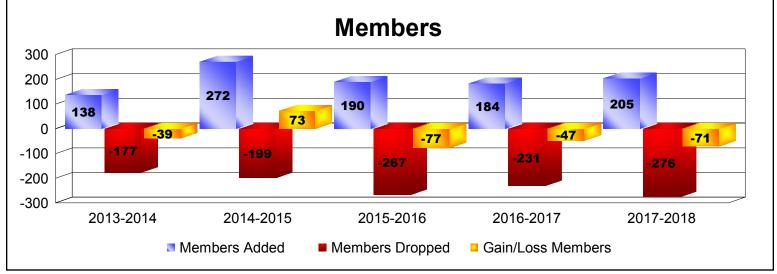
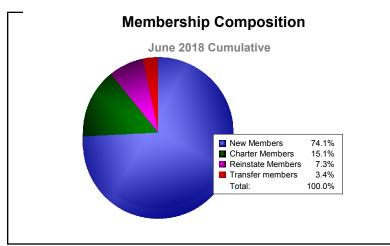
District 4 C2

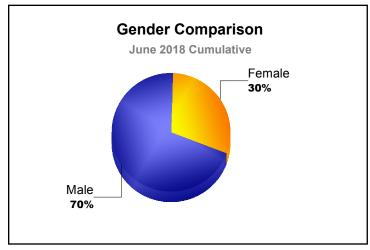
As of June 2018 Cumulative

| Year | New Clubs | Dropped Clubs | Gain/ Loss Clubs | New Members | Charter Members | Reinstate Members | Transfer Members | Total Member Added | Total Members Dropped | Gain/ Loss Members |
|-----------|--------------|------------------|------------------------|----------------|--------------------|----------------------|---------------------|--------------------------|-----------------------------|--------------------------|
| 2013-2014 | 0 | -2 | -2 | 119 | 0 | 8 | 11 | 138 | -177 | -39 |
| 2014-2015 | 2 | -1 | 1 | 192 | 50 | 16 | 14 | 272 | -199 | 73 |
| 2015-2016 | 1 | -3 | -2 | 133 | 23 | 16 | 18 | 190 | -267 | -77 |
| 2016-2017 | 1 | -1 | 0 | 122 | 39 | 15 | 8 | 184 | -231 | -47 |
| 2017-2018 | 1 | -2 | -1 | 152 | 31 | 15 | 7 | 205 | -276 | -71 |
| Average | 1 | -2 | -1 | 144 | 29 | 14 | 12 | 198 | -230 | -32 |









MBR0065 Page 1 of 1 8/27/2018 9:20:52AM